## Letter

O<sub>2</sub>H

This document was downloaded for personal use only. Unauthorized distribution is strictly prohibited.

33 examples

up to 99%

# Aerobic Photooxidation of Toluene Derivatives into Carboxylic Acids with Bromine–Water under Catalyst-Free Conditions

1670

Masayuki Kirihara\*\* Yugo Sakamoto<sup>a</sup> Sho Yamahara<sup>a</sup> Atsuhito Kitajima<sup>a</sup> Naoki Kugisaki<sup>b</sup> Yoshikazu Kimura\*<sup>b</sup>

<sup>a</sup> Department of Materials and Life Science, Shizuoka Institute of Science and Technology, 2200-2 Toyosawa, Fukuroi, Shizuoka 437-8555, Japan

Kirihara.masayuki@sist.ac.jp

<sup>b</sup> Research and Development Department, Iharanikkei Chemical Industry Co. Ltd., 5700-1 Kambara, Shimizu-ku, Shizuoka 421-3203, lapan

kimura.yoshikazu@iharanikkei.co.jp

Received: 27.05.2022

Accepted after revision: 29.06.2022 Published online: 29.06.2022 (Accepted Manuscript) 26.07.2022 (Version of Record) DOI: 10.1055/a-1887-7885; Art ID: ST-2022-05-0238-L

Abstract The photoirradiation of toluene derivatives with two equivalents of bromine in benzotrifluoride-water provided a satisfactory yield of the corresponding benzoic acid derivatives. Either a fluorescent lamp, blue LED (454 nm), or UV LED (385 nm) was used for the photoreaction. The reaction pathway might proceed through the dibromination of benzylic carbon, generation of the benzylic radical via oxidative C-H abstraction, formation of benzoyl bromide, and hydrolysis of carboxylic acid.

Key words oxidation, toluene, benzoic acid, carboxylic acid, bromine, aerobic oxidation, photoreaction

Benzoic acid derivatives are important intermediates in the formation of esters, amides, and acid chlorides for laboratory and industrial applications. The oxidation of the corresponding toluene derivatives is the most common preparation method of benzoic acid derivatives. However, the oxidation of the methyl group in aromatic compounds is limited, except when using toxic metal oxidants, such as KMnO<sub>4</sub><sup>1</sup> or Cr(VI).<sup>2</sup> Although oxidation with molecular oxygen has been applied in the industrial field, the method requires high pressures and temperatures.<sup>3</sup> Several studies have demonstrated the formation of benzoic acid derivatives using a catalytic bromide, such as HBr, KBr, CBr<sub>4</sub> with Oxone<sup>TM</sup>, or O<sub>2</sub> under visible or ultraviolet light.<sup>4</sup>

Historically, the chlorination of toluene derivatives followed by hydrolysis has been established and applied in industrial fields. Chlorination involves a radical chain reaction by chloro radicals generated by AIBN or a photoreaction from molecular chlorine.<sup>5</sup> The time-consuming process of chlorination to trichloromethyl derivatives is necessary to yield benzoic acid derivatives (Scheme 1). On the other hand, the bromination of toluene derivatives mainly produced dibromomethyl compounds because the transformation of bulky bromide atoms into tribromomethyl groups is difficult. The hydrolysis of the dibromomethyl compound produces aldehydes.<sup>6-9</sup> The photobromination of 4-bromotoluene investigated in a previous study indicated that 4bromo(dibromomethyl)benzene produced 4-bromobenzaldehyde (Scheme 2).6

Br2 (2.1 equiv), air (open)  $BTF:H_2O = 5:1,$ 

hv = white fluorescent lamp (13 W) or

blue LED (454 nm, 40 W) or

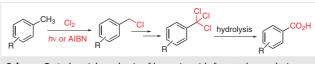
UV LED (385 nm, 10 W)

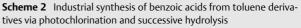
*h*v, r.t., 24 h

CH<sub>3</sub>

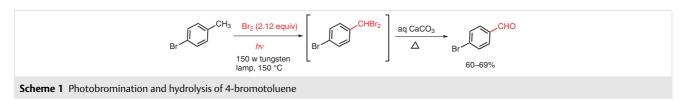
**Catalyst-Free** 

Metal-Oxidant-Free





Notably, there are no reports on using toluene derivatives **1** with Br<sub>2</sub> in the presence of water to directly form aromatic carboxylic acids 2 under visible- or UV-light irradiation. Therefore, these reactions were examined under sev-



M. Kirihara et al.

eral conditions using 1-cyano-4-methylbenzene (*p*-tolunitrile) (*p*-1a) as the substrate.

Initially, **p-1a** was treated with Br<sub>2</sub> (2.1 equiv) and water in (trifluoromethyl)benzene (BTF) with irradiation from a 13 W fluorescent lamp and vigorous stirring in an air atmosphere for 24 h. Some solids were precipitated and dissolved in ethyl acetate (EtOAc) and aqueous NaOH. Thereafter, the aqueous alkaline layer was separated and acidified with dil. HCl, which was extracted using EtOAc. An excellent yield (93%) of the desired carboxylic acid **p-2a** was obtained in its pure form from the EtOAc extract after evaporation. The presence of molecular oxygen was essential for obtaining carboxylic acid **p-2a**. A 90% yield of dibromomethyl compound *p*-(dibromomethyl)benzonitrile (**p-3a**), was produced in an inert atmosphere rather than **p-2a** (Scheme 3).



 $\mbox{Scheme 3}$  Reaction of 1a with  $\mbox{Br}_2$  and  $\mbox{H}_2\mbox{O}$  in BTF and irradiation with a fluorescent lamp

The solvent effects of this photoinduced aerobic oxidation through  $Br_2$  and  $H_2O$  were examined using *p***-1a** as the substrate (Table 1). In BTF without  $H_2O$ , the monobrominat-

Table 1 Examination of Solvents Effects

ed compound **p-4a** was the main compound produced, whereas a certain amount of unreacted**p-1a** was recovered (entry 2). Significantly, a similar result was obtained in H<sub>2</sub>O without BTF, in which the desired **p-2a** was not produced (entry 3). An acceptable yield of carboxylic acid **p-2a** was produced in halogenated solvents (BTF, chlorobenzene, *p*-chloroBTF,  $CH_2Cl_2$ , and  $CCl_4$ ) with H<sub>2</sub>O (entries 1, 4–7), and the best result was obtained in BTF (entry 1). In benzene–H<sub>2</sub>O, the yield of **p-2a** was low, with dibromide **p-3a** as the major product. The reaction advanced slowly in polar solvents (EtOAc, MeCN, and DMF) with H<sub>2</sub>O not producing the desired **p-2a** (entries 9–11).

The reactions of several toluene derivatives **1** under optimized conditions (2 equiv of  $Br_2$  in BTF and  $H_2O$ ) were conducted with vigorous stirring for 24 h under photoirradiation.

A 13 W fluorescent lamp, 40 W blue LED (454 nm), or 10 W UV LED (385 nm) was used for irradiation. A considerable amount of solid precipitate was produced in all cases; the reaction mixture was subjected to the same procedure as that for **1a**. The corresponding carboxylic acid derivatives **2** were obtained in high yields in most cases; the compounds obtained were sufficiently pure and did not require further purification (Tables 2–4).<sup>10</sup>

Thereafter, control experiments were performed to elucidate the reaction mechanism. As shown in Scheme 3 and Table 1, both  $O_2$  and  $H_2O$  are essential in entry 2 for producing the desired carboxylic acid **2**; the corresponding dibromide **3** was produced instead of **2** without either  $O_2$  or  $H_2O$ .

Letter

NC <sup>7</sup> V <i>p</i> -1a	solvent, r.t., 24 h <i>hv</i> 13 W fluorescent lamp	NC <sup>-</sup> -2a	NC 3a	NC <sup>×</sup>	<i>p</i> -1a
Entry	Solvent	Carboxylic acid <b>p-2a</b> <sup>a</sup>	Dibromide Mo <b>p-3a</b> <sup>b</sup>	nobromide <b>p-4a</b> <sup>b</sup>	e S. M. <b>p-1a</b> <sup>b</sup>
1	BTF:H <sub>2</sub> O = 5:1	93%	0%	0%	0%
2	BTF	4%	0%	64%	20%
3	H <sub>2</sub> O	0%	0%	79%	1%
4	chlorobenzene: $H_2O = 5:1$	76%	13%	1%	0%
5	p-chloroBTF:H <sub>2</sub> O = 5:1	90%	0%	0%	0%
6	$CH_2CI_2:H_2O = 5:1$	70%	19%	trace	0%
7	CCI <sub>4</sub> :H <sub>2</sub> O = 5:1	85%	0%	0%	0%
8	Benzene:H <sub>2</sub> O = 5:1	28%	42%	5%	0%
9	EtOAc:H <sub>2</sub> O = 5:1	0%	0%	49%	32%
10	MeCN:H <sub>2</sub> O = 5:1	0%	0%	19%	65%
11	DMF:H <sub>2</sub> O = 5:1	0%	0%	0%	quant.

<sup>a</sup> Isolated yield, <sup>b 1</sup>HNMR yield.

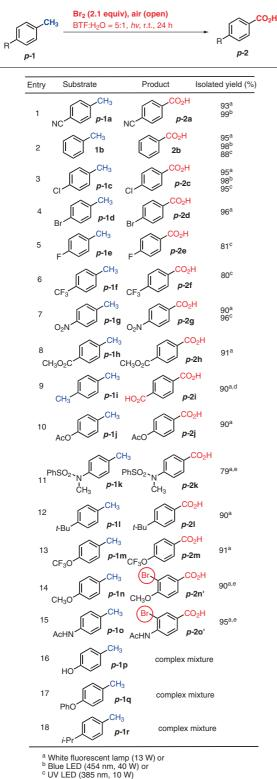


## Syn lett

M. Kirihara et al.

1672

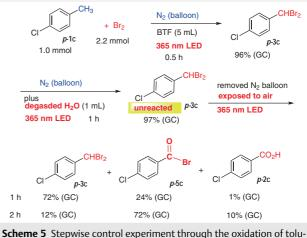
Table 2 Oxidation of para-Substituted Toluenes



We estimated that **3** was the reaction intermediate between 1 and 2 under these reaction conditions. Therefore, (dibromomethyl)benzene (3b) was treated with H<sub>2</sub>O in BTF in an air atmosphere by vigorously stirring for 24 h with or without irradiation from a 13 W fluorescent lamp (Scheme 4). Benzoic acid (2b) was produced in an almost quantitative yield with photoirradiation. Conversely, 3b did not react and was quantitatively recovered for reactions performed in the dark.



Third, a solution of 4-chlorotoluene (**p-1c**) and bromine in BTF (without H<sub>2</sub>O) was irradiated with a 365 nm UV lamp after freeze substitution with nitrogen. The bromination was fast at 96% of 4-chloro(dibromomethyl)benzene (**p-3c**) after 0.5 h. Nitrogen-substituted H<sub>2</sub>O was added to the mixture, which was then irradiated for 1 h. GC analysis revealed the presence of 97% of **p-3c**. The nitrogen balloon was removed (open air), and irradiation continued. After 1 h, a GC analysis revealed 72% of (p-3c) and 24% of 4-chlorobenzoyl bromide (p-5c). 4-Chlorobenzaldehyde was not detected. The control experiment is shown in Scheme 5.

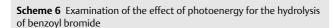




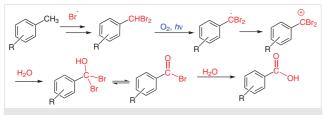
Furthermore, a separate experiment on the hydrolysis of benzoyl bromide (5b) was conducted with and without light. The results indicated that light was not necessary for the hydrolysis of benzoyl bromide to carboxylic acid (Scheme 6).

<sup>&</sup>lt;sup>d</sup> Br<sub>2</sub> (4.2 equiv), 48 h, <sup>e</sup> Br<sub>2</sub> (3.1 equiv).



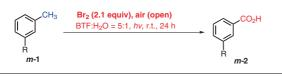


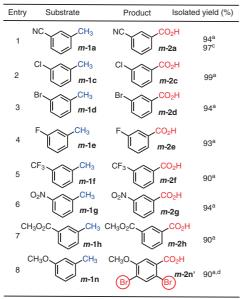
Based on the above evidence, a plausible mechanism for the direct oxidation of toluene derivatives with bromine– water under photoirradiation is depicted in Scheme 7.



**Scheme 7** Plausible photooxidation pathway with bromine–water from toluene derivatives to the carboxylic acids

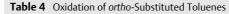
Table 3 Oxidation of meta-Substituted Toluenes



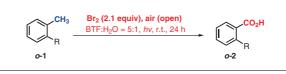


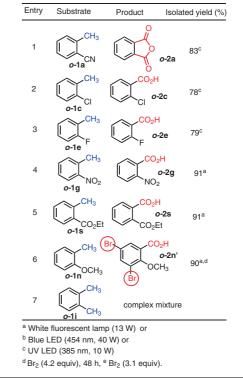
<sup>&</sup>lt;sup>a</sup> White fluorescent lamp (13 W) or

# Letter



1673





The key step is the radical fission of the C–H bond in the dibromide by photoactivated molecular oxygen, where it was successively oxidized into a dibromomethyl cation, followed by a dose of  $H_2O$  to form the acyl bromide. The rate-determining step of the whole reaction was the hydrolysis of acyl bromide into carboxylic acid.

This facile procedure for the oxidation of toluene derivatives into benzoic acids using readily available inexpensive reagents under catalyst-free conditions can be considered a convenient method for laboratory and industrial applications.

### **Conflict of Interest**

The authors declare no conflict of interest.

# **Supporting Information**

Supporting information for this article is available online at https://doi.org/10.1055/a-1887-7885.

<sup>&</sup>lt;sup>b</sup> Blue LED (454 nm, 40 W) or

<sup>&</sup>lt;sup>c</sup> UV LED (385 nm, 10 W)

<sup>&</sup>lt;sup>d</sup> Br<sub>2</sub> (4.2 equiv), 48 h.

M. Kirihara et al.

#### References and Notes

- (a) Ullmann, H. M. Am. Chem. J. 1894, 16, 530. (b) Bigelow, L. A. J. Am. Chem. Soc. 1922, 44, 2010. (c) Gannon, S. M.; Krause, J. G. Synthesis 1987, 915. (d) Li, W.-S.; Liu, L. K. Synthesis 1989, 293. (e) Zhao, D.; Lee, D. G. Synthesis 1994, 915. (f) Shaabani, A.; Lee, D. G. Tetrahedron Lett. 2001, 42, 5833. (g) Pan, J.-F.; Chen, K. J. Mol. Catal. A: Chem. 2001, 176, 19. (h) Semenok, D.; Medvedev, J.; Giassafaki, L.-P.; Lavdas, I.; Vizirianakis, I. S.; Eleftheriou, P.; Gavalas, A.; Petrou, A.; Geronikaki, A. Molecules 2019, 24, 1751.
- (2) (a) Rangarajan, R.; Eisenbraum, E. J. J. Org. Chem. 1985, 50, 2435.
  (b) Pearson, A. J.; Han, G. R. J. Org. Chem. 1985, 50, 2791.
  (c) Rathore, R.; Saxena, N.; Chandrasekaran, S. Synth. Commun. 1986, 16, 1493. (d) Muzart, J. Tetrahedron Lett. 1986, 27, 3139.
  (e) Muzart, J. Tetrahedron Lett. 1987, 28, 2131. (f) Choudary, B. M.; Prasad, A. D.; Bhuma, V.; Swapna, V. J. Org. Chem. 1992, 57, 5841. (g) Das, T. K.; Chaudhari, K.; Nandanan, E.; Chandwadkar, A. J.; Sudalai, A.; Ravindranathan, T.; Sivasanker, S. Tetrahedron Lett. 1997, 38, 3631. (h) Rothenberg, G.; Wiener, H.; Sasson, Y. J. Mol. Catal. A: Chem. 1998, 136, 253.
- (3) Oxygen oxidation of toluene derivatives to the aldehydes:
  (a) Kitajima, N.; Sunaga, S.; Moro-oka, Y.; Yoshikuni, T.; Akada, M.; Tomotaki, Y.; Taniguchi, M. Bull. Chem. Soc. Jpn. 1988, 61, 967. (b) Kitajima, N.; Takemura, K.; Moro-oka, Y.; Yoshikuni, T.; Akada, M.; Tomotaki, Y.; Taniguchi, M. Bull. Chem. Soc. Jpn. 1988, 61, 1035. Oxygen oxidation of p-1a to p-2a: (c) Hirai, N.; Sawatani, N.; Nakamura, N.; Sakaguchi, S.; Ishii, Y. J. Org. Chem. 2003, 68, 6587. Oxygen oxidation of p-1i to p-2i: (d) Lee, J. S.; Hronec, M.; Lee, K. H.; Kwak, J. W.; Chu, Y. H. WO2008111764, 2008; Chem. Abstr. 2008, 149, 379148 (e) Bhattacharyya A US20140100386, 2014 Chem. Abstr. 2014, 160, 544899 (f) Fukuhara, H. EP818433, 1998; Chem. Abstr.1998, 128, 140522 (g) Nakai, T.; Iwai, T.; Mihara, M.; Ito, T.; Mizuno, T. Tetrahedron Lett. 2010, 51, 2225. (h) Yang, F.; Sun, J.; Zheng, R.; Qiu, W.; Tang, J.; He, M. Tetrahedron 2004, 60, 1225.

- (4) (a) Sugai, T.; Itoh, A. Tetrahedron Lett. 2007, 48, 9096. (b) Itoh, A.; Hashimoto, S.; Kodama, T.; Masaki, Y. Synlett 2005, 2107. (c) Zheng, K.; Yan, X.; Zhang, G.; Yan, X.; Li, X.; Xu, X. Synlett 2020, 31, 272. (d) Hirashima, S.; Itoh, A. Synthesis 2006, 1757. (e) Moriyama, K.; Takemura, M.; Togo, H. Org. Lett. 2012, 14, 2414. (f) Hirashima, S.; Itoh, A. Photochem. Photobiol. Sci. 2007, 6, 521. (g) Sugai, T.; Itoh, A. Tetrahedron Lett. 2007, 48, 2931.
- (5) (a) Rabjohn, N. J. Am. Chem. Soc. 1954, 76, 5479. (b) Onogawa,
  Y.; Takao, Y.; Kusagaya, K.; Furusawa, O. JP2001114741, 2001;
  Chem. Abstr. 2001, 134, 295621 (c) Warashina, T.; Matsuura, D.
  JP2019156766, 2019; Chem. Abstr. 2019, 171, 385169.
- (6) Coleman, G. H.; Honeywell, G. E. Org. Synth. 1937, 17, 20.
- (7) Bromination of toluene under a 60 W fluorescent lamp: Itoh, A.; Masaki, Y. Synlett **1997**, 1450.
- (8) Bromination of 4-fluorotolune with BPO: Men, X. CN110655457, 2020; Chem. Abstr. 2021, 173, 473693.
- (9) Bromination of toluene with KBr-Oxone: Zhao, M.; Li, M.; Lu, W. Synthesis 2018, 50, 4933.

#### (10) Typical Experimental Procedure

A 100 mL Pyrex flask was charged with 1-cyano-4-methylbenzene (*p***-1a**, 586 mg, 5.0 mmol) and Br<sub>2</sub> (840 mg, 10.5 mmol) in BTF (30 mL) and water (6 mL). The attached reflux condenser was open air, and the flask was irradiated with a 13 W white fluorescent lamp at intervals of 5 cm with vigorous stirring for 24 h. The reaction mixture was combined with saturated aqueous NaHCO<sub>3</sub> and EtOAc. The alkaline aqueous layer was then separated and acidified with diluted HCl. The solution was successively extracted using EtOAc and washed with H<sub>2</sub>O and brine. After drying over anhydrous Na<sub>2</sub>SO<sub>4</sub>, it was concentrated to produce 4-cyanobenzoic acid (*p-2a*, 684 mg, 93%) colorless crystals. The sample was sufficiently pure, and further purification was not performed.

#### 4-Cyanobenzoic Acid (p-2a)

Mp 222 °C (lit.<sup>11</sup> mp 221 °C). <sup>1</sup>H NMR (400 MHz, CD<sub>3</sub>OD): δ = 8.11 (d, *J*= 8.4 Hz, 2 H), 7.79 (d, *J* = 8.4 Hz, 2 H). <sup>13</sup>C NMR (101 MHz, CD<sub>3</sub>OD): δ = 167.9, 135.9, 133.3, 131.2, 118.9, 117.1.

(11) Rhee, H.; An, G.; Ahn, H.; De Castro, K. Synthesis 2010, 477.